Environmental

Product

Declaration

In accordance with ISO 14025 and EN 15804:2012+A2:2019 for:

Plastic reinforcement spacers and nearby products for construction purposes

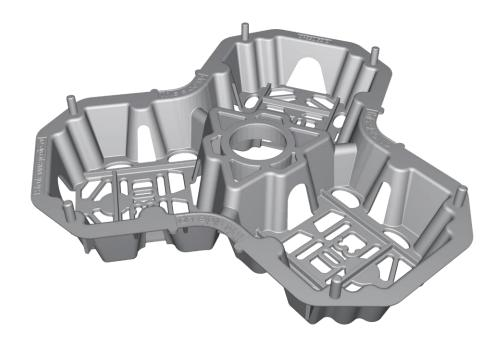
from

Eurospacers AB

EUROSPACERS

Programme: Programme operator: EPD registration number: Publication date: Valid until: The International EPD[®] System, <u>www.environdec.com</u> EPD International AB S-P-07203 2022-10-11 2027-09-25

An EPD should provide current information and may be updated if conditions change. The stated validity is therefore subject to the continued registration and publication at www.environdec.com









EPD[®]

General information

Programme information

Programme:	The International EPD [®] System					
	EPD International AB					
Address:	Box 210 60					
Address:	SE-100 31 Stockholm					
	Sweden					
Website:	www.environdec.com					
E-mail:	info@environdec.com					

Accountabilities for PCR, LCA and independent, third-party verification

Product Category Rules (PCR)

CEN standard EN 15804 serves as the Core Product Category Rules (PCR)

Product Category Rules (PCR): PCR 2019:14 version 1.11 (EPD International, 2021a)

PCR review was conducted by: Martin Erlandsson, IVL Swedish Environmental Research Institute, martin.erlandsson@ivl.se

Life Cycle Assessment (LCA)

LCA accountability: Pär Lindman, Miljögiraff AB

Third-party verification

Independent third-party verification of the declaration and data, according to ISO 14025:2006, via: ⊠ EPD verification by individual verifier

Third-party verifier: Dr Hudai Kara, Metsims Sustainability Consulting, www.metsims.com, Oxford, U.K. Approved by: The International EPD[®] System

Procedure for follow-up of data during EPD validity involves third party verifier:

⊠ Yes □ No

The EPD owner has the sole ownership, liability, and responsibility for the EPD.

EPDs within the same product category but from different programmes may not be comparable. EPDs of construction products may not be comparable if they do not comply with EN 15804. For further information about comparability, see EN 15804 and ISO 14025.





Company information

Owner of the EPD: Eurospacers AB

<u>Contact:</u> Stefan Andersson Email: stefan.andersson@eurospacers.eu Phone: +46 (0)31 757 67 03

<u>Description of the organisation</u>: Eurospacers AB is a manufacturer of reinforcement spacers and related products in plastic for the construction and concrete industry, with office, warehouse and manufacturing in Gothenburg Sweden.

Name and location of production site(s): Ålegårdsgatan 5, 431 50 Mölndal, Sweden

Product information

Product name: Plastic-spacers and similar products of different forms.

<u>Product description</u>: The function of the spacers is to give a distance for the steel reinforcement to the outer part of the concrete and by this protect the steel from moisture and corrosion. Different spacers with the same function can be foundations spacers, ceiling spacers, wheel spacers and end-cap spacers, while other products like e.g. wedges, shims and insulation nails are used for other purposes.

All products from Eurospacers that this EPD covers can be seen listed with names under Additional Information.

UN CPC code: 54530

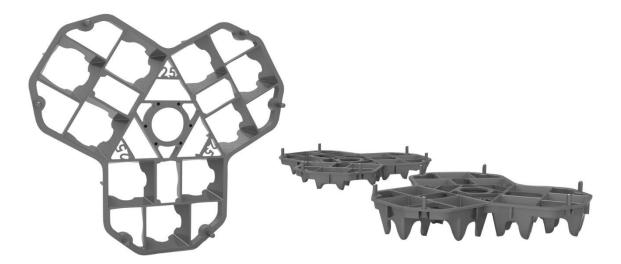
Geographical scope: Manufacturing in Sweden and End-of-Life in Europe







LCA Information	
Functional unit:	1kg of finished product
Description of system boundaries:	Cradle-to-Grave
Time representativeness generic data:	2019-2021
Data collection period specific data	2021
Database and LCA software used:	ecoinvent 3.8 geographical scope Europe, SimaPro 9.3
Electricity data:	GoO certified electricity is used for representing electricity in manufacturing. Consumption mixes in respective country 2021 for other LCA modules.
Allocation:	Polluter Pays / Allocation by Classification
Impact Assessment methods:	Potential environmental impacts are calculated with Environmental Footprint (EF) 3.0 method as implemented in SimaPro 9.3. EN 15804 has aligned their impact assessment methodology with the Environmental footprint 3.0 method, except for their approach on biogenic carbon. Resource use values are calculated from Cumulative Energy Demand v1.11.
Based on LCA Report:	Miljögiraff report 1111 LCA Eurospacers



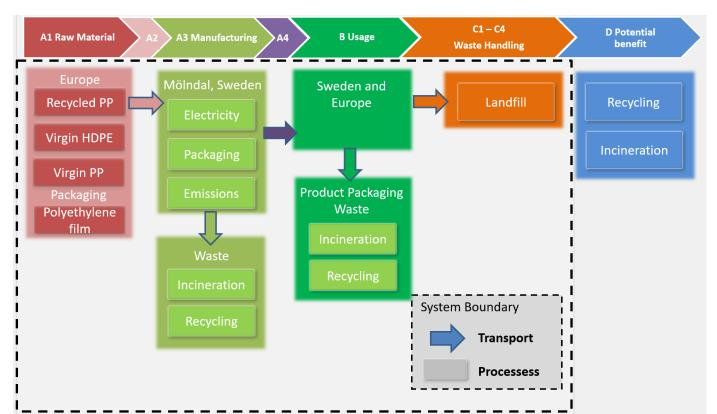




Modules declared, geographical scope, share of specific data (in GWP-GHG indicator) and data variation:

	Pro	duct st	age	Constr proces				U	se sta <u>c</u>	je			End of life stage				Resource recovery stage
	Raw material supply	Transport	Manufacturing	Transport	Construction installation	Use	Maintenance	Repair	Replacement	Refurbishment	Operational energy use	Operational water use	De-construction demolition	Transport	Waste processing	Disposal	Reuse-Recovery-Recycling- potential
Module	A1	A2	A3	A4	A5	B1	B2	B 3	B4	B5	B6	B7	C1	C2	С3	C4	D
Modules declared	Х	х	х	х	Х	ND	ND	ND	ND	ND	ND	ND	х	х	х	х	х
Geography	EU	EU	SWE	EU	EU								EU	EU	EU	EU	EU
Specific data used			<90%	-		-	-	-	-	-	-	-	-	-	-	-	-

System diagram:



Content information

Product components	Weight, kg	Post-consumer material, weight-%	Renewable material, weight-%
Recycled PP	0,8824	100	0
Virgin PP	0,0011	0	0
Virgin HDPE	0,1165	0	0
TOTAL	1,00	88	0
Packaging materials	Weight, kg	Weight-% (versus the proc	duct)
Cardboard	0,035	0,035	
Plastic strap PP	0,00068	0,0007	
TOTAL	0,036	0,036	

The product documented within this EPD contains no substances in the REACH Candidate list.

Manufacturing:

Post-consumer plastic is collected by truck from different sources. The collected plastic is grinded to smaller pieces by a grinder machine. The plastic is then washed, filtered and melted before extruded to new PP granulate.

The PP granulates is transported to Sweden with train, boat and truck to Pari Plast AB in Mölndal, Sweden. At Pari Plast the granulates are melted and moulded to different products, shapes and sizes in injection moulding machines using certified renewable electricity.

The finished products are strapped in bundles with plastic ribbons and placed directly on pallets, alternatively placed in cardboard boxes then in turn placed on pallets, for transport directly to customers by truck.





Environmental Information

Potential environmental impact – mandatory indicators according to EN 15804

				Results	per 1kg	of plastic	product	Cradle-to	-Grave			
Indicator	Unit	A1	A2	A3	A1-A3	A4	A5	C1	C2	C3	C4	D
GWP-fossil	kg CO ₂ eq.	6.88E- 01	1.06E- 01	1.65E- 01	9.59E- 01	4.99E- 02	2.02E- 03	6.93E- 04	8.31E- 03	2.94E- 03	2.63E- 03	-1.72E- 01
GWP-biogenic	kg CO ₂ eq.	8.22E- 02	6.02E- 04	-1.04E- 02	7.24E- 02	4.25E- 05	3.46E- 07	2.16E- 07	7.08E- 06	4.49E- 06	2.61E- 06	1.40E- 02
GWP- luluc	kg CO₂ eq.	2.03E- 04	1.08E- 04	2.94E- 04	6.06E- 04	1.96E- 05	1.20E- 07	6.12E- 08	3.26E- 06	6.52E- 06	2.49E- 06	-2.27E- 04
GWP- total	kg CO ₂ eq.	7.71E- 01	1.07E- 01	1.55E- 01	1.03E+ 00	4.99E- 02	2.02E- 03	6.93E- 04	8.32E- 03	2.96E- 03	2.64E- 03	-1.59E- 01
ODP	kg CFC 11 eq.	6.64E- 08	1.90E- 08	1.08E- 08	9.62E- 08	1.15E- 08	6.99E- 11	5.51E- 11	1.92E- 09	6.26E- 10	1.07E- 09	-1.16E- 08
AP	mol H⁺ eq.	2.86E- 03	5.79E- 04	1.54E- 03	4.98E- 03	2.02E- 04	1.42E- 06	6.71E- 06	3.37E- 05	2.70E- 05	2.48E- 05	-7.30E- 04
EP-freshwater	kg PO₄³⁻ eq.	9.91E+ 00	3.45E+ 00	1.25E+ 01	2.58E+ 01	1.59E+ 00	9.55E- 03	1.29E- 03	2.65E- 01	7.10E- 02	4.74E- 01	- 1.47E+ 01
EP-freshwater	kg P eq.	1.35E- 04	2.70E- 05	1.89E- 04	3.51E- 04	3.21E- 06	2.09E- 08	2.20E- 08	5.35E- 07	1.75E- 07	2.41E- 07	-5.74E- 05
EP- marine	kg N eq.	5.00E- 04	1.56E- 04	2.65E- 04	9.20E- 04	6.10E- 05	4.71E- 07	3.03E- 06	1.02E- 05	1.15E- 05	8.61E- 06	-1.94E- 04
EP-terrestrial	mol N eq.	5.42E- 03	1.67E- 03	2.48E- 03	9.57E- 03	6.66E- 04	5.12E- 06	3.32E- 05	1.11E- 04	1.25E- 04	9.42E- 05	-1.82E- 03
POCP	kg NMVOC eq.	1.90E- 03	4.90E- 04	6.62E- 04	3.05E- 03	2.04E- 04	1.52E- 06	9.33E- 06	3.40E- 05	3.47E- 05	2.74E- 05	-4.72E- 04
ADP- minerals&met als*	kg Sb eq.	5.86E- 06	4.50E- 07	6.05E- 06	1.24E- 05	1.73E- 07	1.07E- 09	2.07E- 10	2.89E- 08	9.92E- 09	6.01E- 09	-4.14E- 06
ADP-fossil*	MJ	1.48E+ 01	1.65E+ 00	1.67E+ 00	1.81E+ 01	7.54E- 01	4.57E- 03	9.54E- 03	1.26E- 01	5.20E- 02	7.35E- 02	- 5.08E+ 00
WDP	m ³	4.42E- 01	1.07E- 02	1.65E+ 01	1.69E+ 01	2.26E- 03	1.64E- 05	8.55E- 03	3.76E- 04	2.34E- 04	3.31E- 03	- 2.59E+ 00
	G\	NP-fossil = (-	-		

Acronyms

GWP-fossil = Global Warming Potential fossil fuels; GWP-biogenic = Global Warming Potential biogenic; GWP-luluc = Global Warming Potential land use and land use change; ODP = Depletion potential of the stratospheric ozone layer; AP = Acidification potential, Accumulated Exceedance; EP-freshwater = Eutrophication potential, fraction of nutrients reaching freshwater end compartment; EP-marine = Eutrophication potential, fraction of nutrients reaching marine end compartment; EP-terrestrial = Eutrophication potential, Accumulated Exceedance; POCP = Formation potential of tropospheric ozone; ADP-minerals&metals = Abiotic depletion potential for non-fossil resources; ADP-fossil = Abiotic depletion for fossil resources potential; WDP = Water (user) deprivation potential, deprivation-weighted water consumption

* Disclaimer: The results of this environmental impact indicator shall be used with care as the uncertainties of these results are high or as there is limited experience with the indicator. The estimated impact results are only relative statements which do not indicate the end points of the impact categories, exceeding threshold values, safety margins or risks.





Potential environmental impact – additional mandatory and voluntary indicators

		Results per 1kg of plastic product Cradle-to-Grave										
Indicator	Unit	A1	A2	A3	A1-A3	A4	A5	C1	C2	C3	C4	D
GWP-GHG ¹	kg CO₂ eq.	6.75E- 01	1.05E- 01	1.64E- 01	9.45E- 01	4.95E- 02	2.02E- 03	6.83E- 04	8.24E- 03	2.92E- 03	2.59E- 03	-1.71E- 01

Use of resources

				Results	per 1kg	of plastic	product	Cradle-to	-Grave			
Indicator	Unit	A1	A2	A3	A1-A3	A4	A5	C1	C2	C3	C4	D
PERE	MJ	1.90E+0 0	9.30E-02	5.59E+0 0	7.58E+0 0	1.06E-02	6.79E-05	0.00E+0 0	1.77E-03	5.38E-03	6.27E-04	-7.95E- 01
PERM	MJ	0.00E+0 0	0.00E+0 0	4.73E-01	4.73E-01	0.00E+0 0						
PERT	MJ	1.90E+0 0	9.30E-02	6.06E+0 0	8.05E+0 0	1.06E-02	6.79E-05	0.00E+0 0	1.77E-03	5.38E-03	6.27E-04	-7.95E- 01
PENRE	MJ	2.80E+0 0	1.74E+0 0	1.50E+0 0	6.05E+0 0	8.00E-01	4.85E-03	1.02E-02	1.33E-01	5.45E-02	7.81E-02	- 5.25E+0 0
PENRM	MJ.	5.17E+0 0	0.00E+0 0	2.86E-01	5.45E+0 0	0.00E+0 0						
PENRT	MJ	7.97E+0 0	1.74E+0 0	1.79E+0 0	1.15E+0 1	8.00E-01	4.85E-03	1.02E-02	1.33E-01	5.45E-02	7.81E-02	- 5.25E+0 0
SM	kg	8.91E-01	0.00E+0 0	0.00E+0 0	8.91E-01	9.17E-01	0.00E+0 0	0.00E+0 0	0.00E+0 0	0.00E+0 0	0.00E+0 0	0.00E+0 0
RSF	MJ	0.00E+0 0										
NRSF	MJ	0.00E+0 0										
FW	m ³	2.02E-03	4.30E-04	1.96E-03	4.41E-03	1.26E-04	1.50E-06	5.20E-07	2.10E-05	7.87E-06	8.05E-05	-4.19E- 03

Acronyms

PERE = Use of renewable primary energy excluding renewable primary energy resources used as raw materials; PERM = Use of renewable primary energy resources used as raw materials; PERT = Total use of renewable primary energy resources; PENRE = Use of non-renewable primary energy excluding non-renewable primary energy resources used as raw materials; PENRT = Total use of non-renewable primary energy resources; SM = Use of non-renewable primary energy resources used as raw materials; PENRT = Total use of non-renewable primary energy resources; SM = Use of secondary material; RSF = Use of renewable primary energy resources; SM = Use of secondary material; RSF = Use of renewable secondary fuels; FW = Use of net fresh water

¹ The indicator includes all greenhouse gases included in GWP-total but excludes biogenic carbon dioxide uptake and emissions and biogenic carbon stored in the product. This indicator is thus almost equal to the GWP indicator originally defined in EN 15804:2012+A1:2013.



EPD[®]

Waste production and output flows

Waste production

		Results per 1kg of plastic product Cradle-to-Grave										
Indicator	Unit	A1	A2	A3	A1-A3	A4	A5	C1	C2	С3	C4	D
Hazardous waste disposed	kg	0.00E+0 0	0.00E+0 0	0.00E+0 0	0.00E+0 0	0.00E+0 0	0.00E+0 0	0.00E+0 0	0.00E+0 0	0.00E+0 0	0.00E+0 0	0.00E+0 0
Non- hazardous waste disposed	kg	0.00E+0 0	0.00E+0 0	0.00E+0 0	0.00E+0 0	0.00E+0 0	0.00E+0 0	0.00E+0 0	0.00E+0 0	0.00E+0 0	0.00E+0 0	0.00E+0 0
Radioactive waste disposed	kg	0.00E+0 0	0.00E+0 0	0.00E+0 0	0.00E+0 0	0.00E+0 0	0.00E+0 0	0.00E+0 0	0.00E+0 0	0.00E+0 0	0.00E+0 0	0.00E+0 0

Output flows

		Results per 1kg of plastic product Cradle-to-Grave										
Indicator	Unit	A1	A2	A3	A1-A3	A4	A5	C1	C2	C3	C4	D
Components for re-use	kg	0.00E+0 0	0.00E+0 0	0.00E+0 0	0.00E+0 0	0.00E+0 0	0.00E+0 0	0.00E+0 0	0.00E+0 0	0.00E+0 0	0.00E+0 0	0.00E+0 0
Material for recycling	kg	0.00E+0 0	0.00E+0 0	3.50E-02	3.50E-02	0.00E+0 0	3.50E-02	0.00E+0 0	0.00E+0 0	0.00E+0 0	0.00E+0 0	0.00E+0 0
Materials for energy recovery	kg	0.00E+0 0	0.00E+0 0	1.07E-02	1.07E-02	0.00E+0 0						
Exported energy, electricity	MJ	0.00E+0 0	0.00E+0 0	0.00E+0 0	0.00E+0 0	0.00E+0 0	0.00E+0 0	0.00E+0 0	0.00E+0 0	0.00E+0 0	0.00E+0 0	0.00E+0 0
Exported energy, thermal	MJ	0.00E+0 0	0.00E+0 0	0.00E+0 0	0.00E+0 0	0.00E+0 0	0.00E+0 0	0.00E+0 0	0.00E+0 0	0.00E+0 0	0.00E+0 0	0.00E+0 0

Information on biogenic carbon content

Results per 1kg of plastic product Cradle-to-Grave									
BIOGENIC CARBON CONTENT	Unit	QUANTITY							
Biogenic carbon content in product	kg C	0							
Biogenic carbon content in packaging	kg C	2.56E-01							

Note: 1 kg biogenic carbon is equivalent to 44/12 kg CO₂.



Additional information

The plastic products are offered in several different shapes and forms but the environmental aspects and materials for producing the product is the same. The FU of 1kg give a correct result for the following products from Eurospacers no matter the size.

Product type	Product name	
Foundation spacers	Grade plate spacer Grund	
	High speed spacer Speedies [®] Foundation.	
Wall and ceiling spacers	Allround	
U ,	Original	
	Praxi	
	Universal	
	Disa	_
	Cross	
	High speed spacer Speedies® Ceiling	
Wheel spacers	Twistable wheel Turn	
	Single wheel	
	Multi-wheel Multi-E	
	Pile wheel Double	
End cap spacers	End cap spacer	
Shims	Shim S	
	Shim B	
	Shim L	
	Shim Q	16. 4
	Shim XL	
	Shim soft	
Wedges	Plastic wedge Stadig	
Insulation fixing products	Plastic Nail	
	Insulation pin Ingo	
	Enlargering ring Ringo	
	Plastic fixing wedge	
	Speedies [®] insulation screw	
	Nail washer	
Insulation spacers	Insulation spacer	
Floor heating accessories	Pipe fixing pin	
Badges	Marker plate Mini	
	Marker plate Midi	
	Marker plate Maxi	_
	Label plate with pins	_
Level markers	Level marker Bella	
Nailing plates	Adhesive plate	
	Nailing plate Speedies®	
Rebar protection	Protection cap Flexcap™	
Sleeves	Stud sleeve	





References

CEN European Committee for Standardisation (2021). EN15804:2012+A2:2019/AC:2021 (CEN 2021), Sustainability of construction works – Environmental product declarations – Core rules for the product category of construction products.

EPD International. (2021a). CONSTRUCTION PRODUCTS PCR 2019:14 VERSION 1.11.

- EPD International. (2021b). General Programme Instructions for the International EPD® System. Version 4.0.
- ISO. (2006). ISO 14040:2006, Environmental management Life cycle assessment Principles and framework. 1–28.

Lindman, Pär, Miljögiraff report 1111, Life Cycle Assessment of Plastic Products from EuroSpacers, 2022



